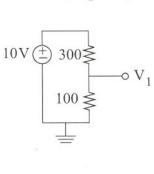
EE42/00 Full 2005 Midlem 1A.

Problem 1 – Short Answers (20 points)





$$v_1 = 2.5V$$

$$10. \frac{6}{446} = 6 \text{ camps}$$

 $i_1 = 6 \text{ A}$

[2pts.] (b)

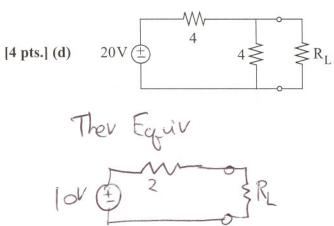


$$20V \stackrel{1}{=} 3 \stackrel{3}{\leq} 3$$

$$\frac{20V}{1+3/3+2} = 5 \text{amps}$$

$$i = 5 \text{A}$$

[2 pts.] (c)



For what value of \boldsymbol{R}_L is power in R_L maximized?

 $R_L = 2$ La

What is the maximum power dissipated in R_L ? i= lov, p=iR

2 of 7

P= 100. 2= 12.5 mills

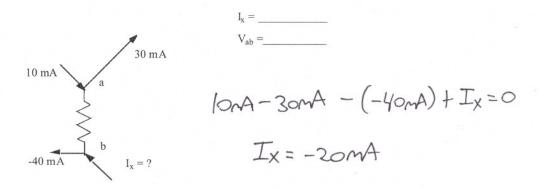
Problem 1 (cont.)

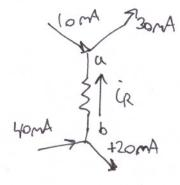
Determine charge (q) and voltage across each capacitor.

$$\begin{bmatrix} 6 \text{ pts.} \end{bmatrix} (e) \quad 160 \text{ V} \stackrel{1}{\oplus} 0.5 \mu F \stackrel{1}{\oplus} C_{2} \\ 0.2 \mu F \stackrel{1}{\oplus} C_{3} \\ 0.2 \mu F \stackrel{1}{$$

[4 pts.] (f) Short Question

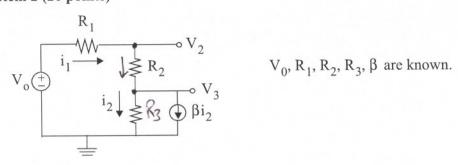
Here is a circuit fragment – a 100-ohm resistor imbedded in a very large circuit that provides the currents shown here. Find the unknown current I_x and the voltage V_{ab} across the resistor.





in $i_R = 20mA$ $i_R = 100 \cdot 20mA$ $i_{20mA} = -2V$

Problem 2 (20 points)



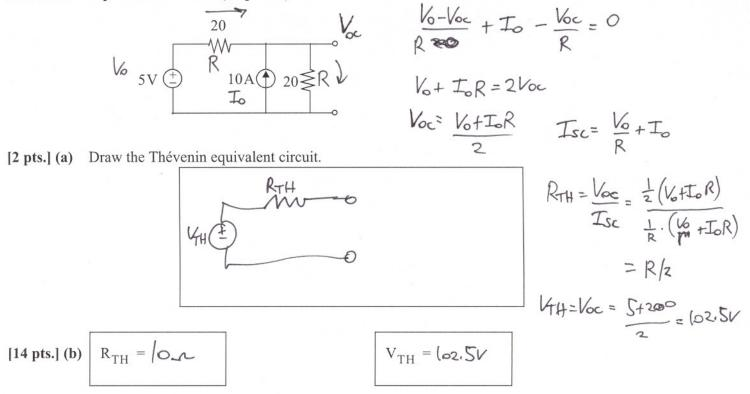
[10 pts.] (a) Write (but do not solve) a minimum set of equations that could be solved for unknowns V₂ and V₃ using Kirchhoff's Current Law, KCL. (Equations in box for full credit.)

at
$$V_2: \frac{V_0 - V_2}{R_1} - \frac{(V_2 - V_3)}{R_2} = 0$$

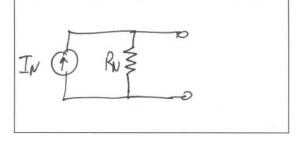
at $V_3: \frac{V_2 - V_3}{R_2} - \frac{V_3}{R_3} - \beta \frac{V_3}{R_3} = 0$

[10 pts.] (b) Write (but do not solve) a minimum set of equations that could be solved for unknowns i_1 , i_2 using Kirchhoff's Voltage Law (KVL). (Equations in box for full credit.)

Problem 3 – Equivalent Circuits (20 points)



[2 pts.] (c) Draw the Norton equivalent circuit.



[2 pts.] (d) In general, if you know V_{TH} and R_{TH} , how do you determine R_N and I_N ?

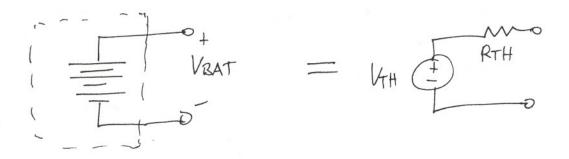
$$R_N = R_T H$$
 $I_N = V_T H R_T H$

Problem 4 – Lab Related Question (18 points)

Suppose you buy a strange-looking battery at the Berkeley Surplus Center and want to find its Thévenin equivalent circuit experimentally. You have a multimeter with voltage, current and resistance scales, and you also have one resistor R, one capacitor C, and one inductor L. Incidentally, you don't want to short circuit the battery – it would be bad for it!

- a) How can you find V_{Th} safely?
- **b)** How can you find R_{Th} safely?

Draw the circuits showing how you'd connect the meter, the battery and any other components, and write any equations you will use in the process,



b) We know
$$RTH = \frac{V_{TH}}{Isc}$$
, but we don't mant to measure short grant
current. We can use known R + woltmeter to find RTH :
 $V_{TH} = \frac{V_{TH}}{RTH}$ of RTH woltmeter $V_{TH} = \frac{R}{R+RTH}$, $RTH+R = \frac{V_{TH}}{V_{TH}}$. R
 $RTH = R\left(\frac{V_{TH}}{V_{TH}} - 1\right)$
[if you use the a capacitor you instancessly short V_{BAT}].
Could use $\frac{V_{TH}}{R} = \frac{V_{TH}}{R} = \frac{V$

Problem 5 – RL Circuit

An RL circuit with a voltage source and a very fast-acting switch is shown. the values of the components are: $V_s = 2 V$; $R_1 = 20\Omega$; $R_2 = 980\Omega$; L = 0.1 H. At time t = 0, a long time after the switch has closed, the switch opens.

[2 pts.] (a) What is the current i_L that is flowing at time t = -2s?

$$\frac{15}{R_1} = \frac{2}{20} = 0.1 \text{ amp}$$

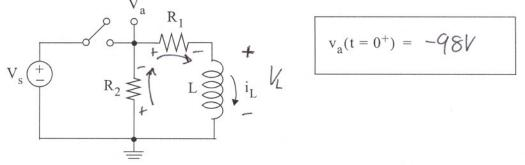
$$i_L(-2) = O.|A|$$

[2 pts.] (b) What is the time constant for the RL circuit?

after switch opens $Z = L(R_1 + R_2)$ = $\frac{O.1}{20 + 980} = 10^{-4} sec$ $\tau = \left(\begin{array}{c} -\mathcal{U} \\ \mathcal{O} \\ \mathcal{S} \\ \mathcal{C} \end{array} \right)$

[6 pts.] (c) Write KVL for time
$$t = 0^+$$
.
for inductor, current can not change instantaneously. $V_L = L di$
 $-\dot{U}R_2 - \dot{U}R_1 - V_L = 0$

[4 pts.] (d) Find the voltage
$$V_a(t = 0+)$$
.
= $-\dot{L}_L R_2 = -(0.1) \cdot 980 = -98 V$



[8 pts.] (e) Determine $v_a(t)$ for t > 0. $V_a(t) = V_af + \left[V_a(o^+) - V_af \right] e^{-t/2}$ $v_a(t) = -98e^{-t \cdot 10^4 \text{ sec}^{-1}}$ $lim V_a(t) = 0$ $t \to \infty$ $V_a(t) = V_a(t) + V_a(t)$